

FY17 MID-TERM BUSINESS PLAN EVALUATION





PROGRAM LINES OF BUSINESS

| | PLOB 1 | | | PLOB 2 | | | | | |
|-------|------------|---------|-----|----------------------------|-----|------|-------------------------------|----|--|
| Commu | nity Devel | lopment | | Housing Market Development | | | Housing & Social Development | | |
| NB | RL | HSS | MFP | RBMC | HFC | RABA | PHAP | VM | |

NB: New builds **RL:** Retail lending

HSS: Housing support services

MFP: Microfinance partnerships

(HIF & RHF)

RBMC: Residential buildings

management company

HFC: Housing finance company

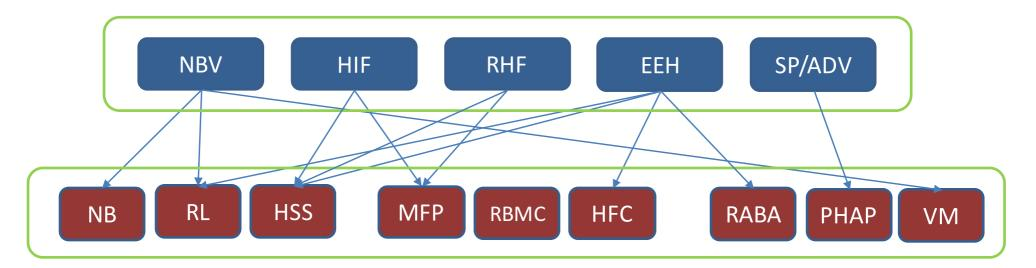
RABA: Register of apartment

buildings and apartments

PHAP: Poverty housing alleviation

platform

VM: Volunteer mobilization



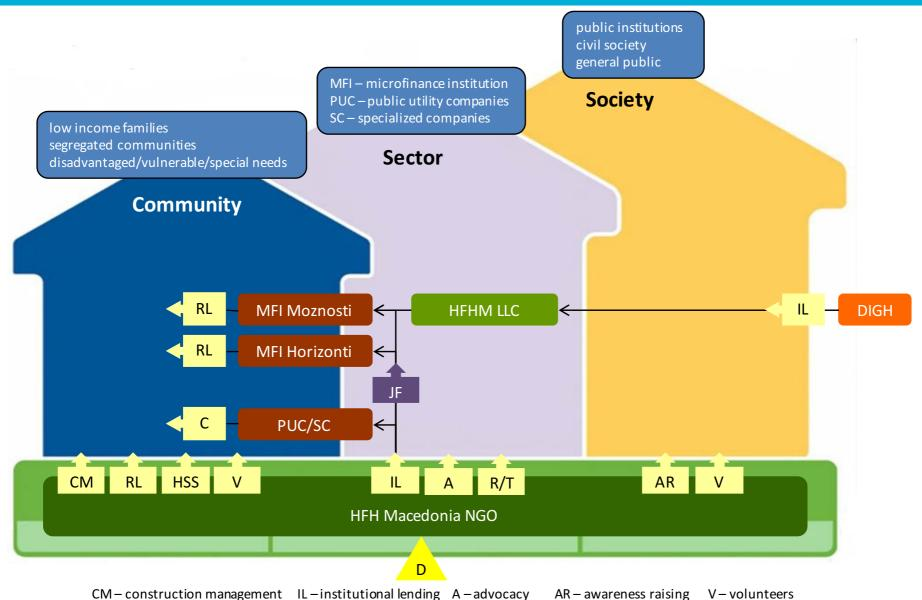




| Habitat Macedonia PLOBs | Community Development | | | Housing Market Development | | | Housing and Social Development | | |
|----------------------------|------------------------------------|------------------------|-----------|--|------|-----|---|-------------------------------|----|
| PLODS | NB | RL | HSS | MFP | RBMC | HFC | RABA | PHAP | VM |
| | Construction Interventions: New | | | Support market: Households served by financial services | | | Promote policies and systems: People potentially affected | | |
| | Constru | ction Inter Repairs | ventions: | Support market: Households served by products/services unaccompanied by financial services | | | \$\$ accessed for adequate housing | | |
| KEY PERFORMANCE INDICATORS | HSS: Ge | neral Info | rmation | Support market: Capital mobilized - financial services | | | HSS: General information | | |
| | HSS: Professional services | | | Support market: Capital mobilized - total value of services | | | HSS: Training | | |
| | | | | | | | | ote policies : Policies de | |
| | | | | | | | | volunteer performed | |



PROGRAM DELIVERY 2015



R/T - research/training

JF – joint funds

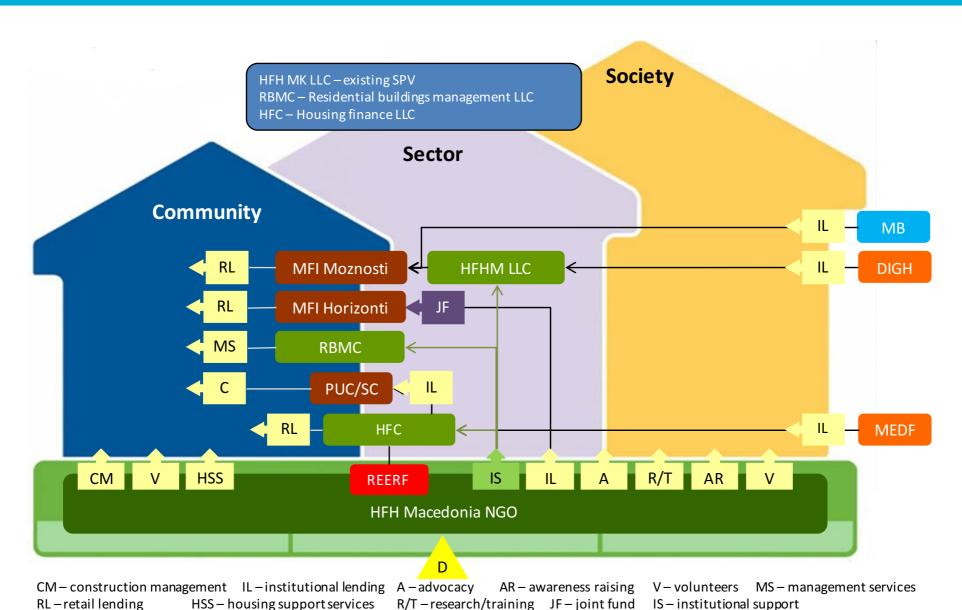
D - donations

RL - retail lending

SS – support services



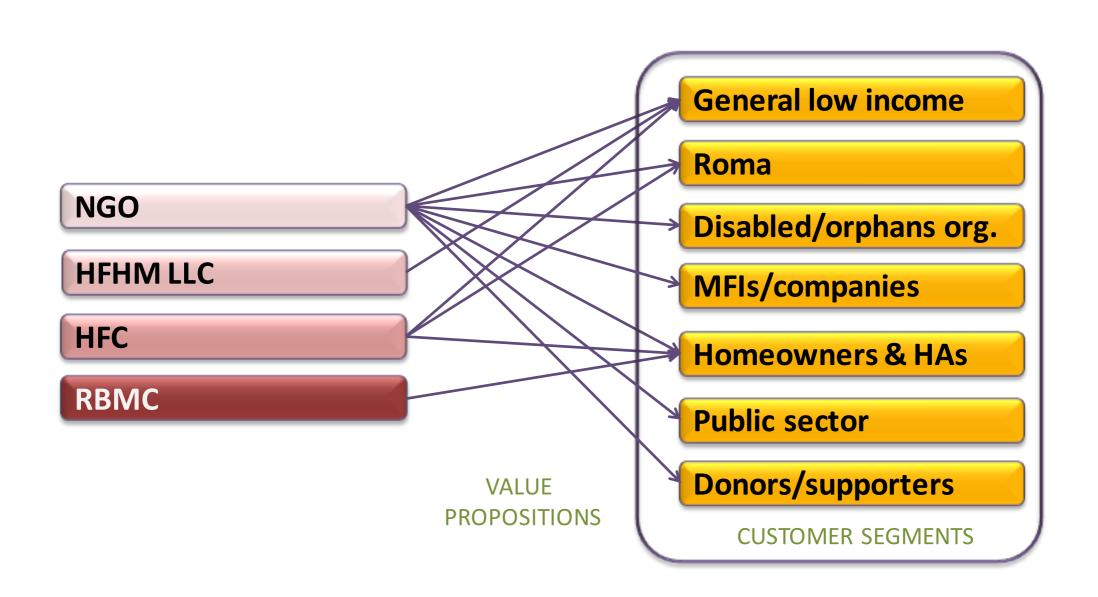
PROGRAM DELIVERY BY 2018



BUSINESS PLAN 2016-2018



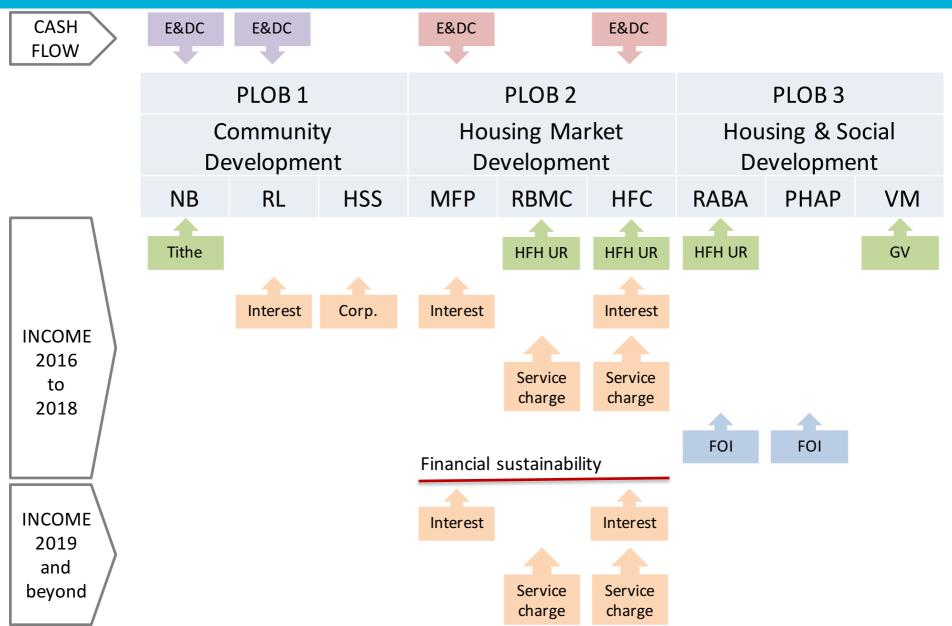
PROVIDING ENTITIES





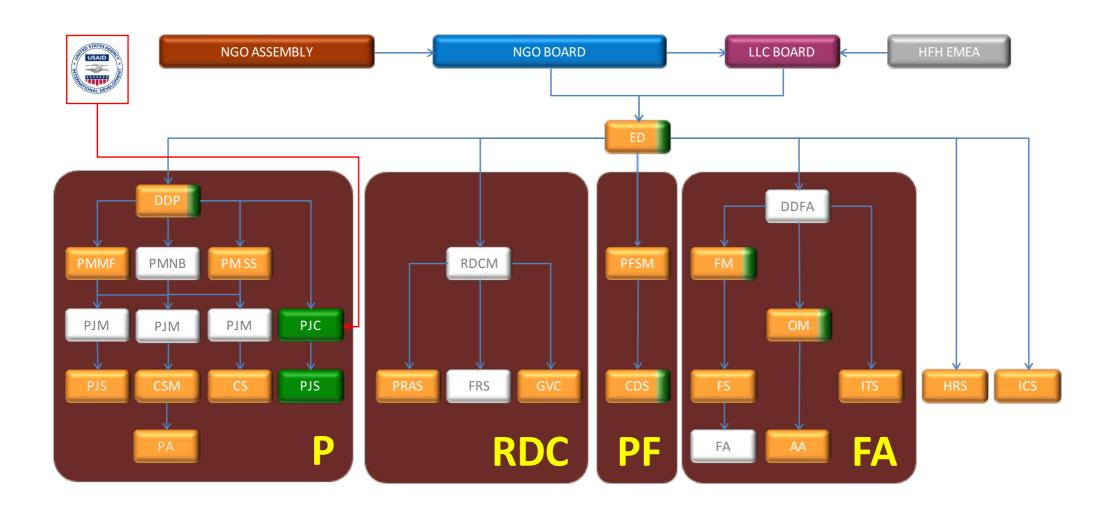
BUSINESS PLAN 2016-2018

REVENUE STREAMS



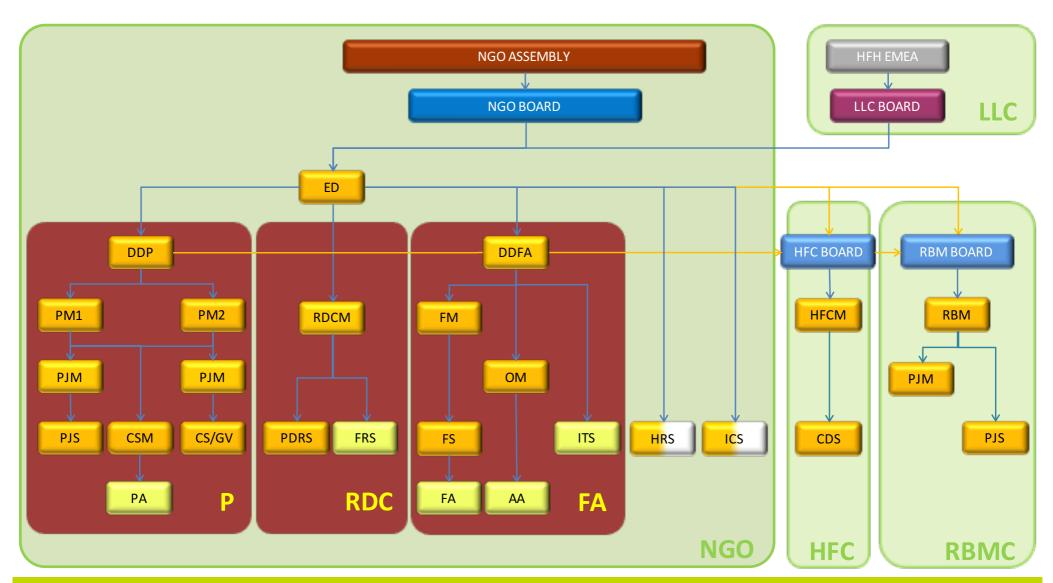


ORGANIZATIONAL CHART (FY15)





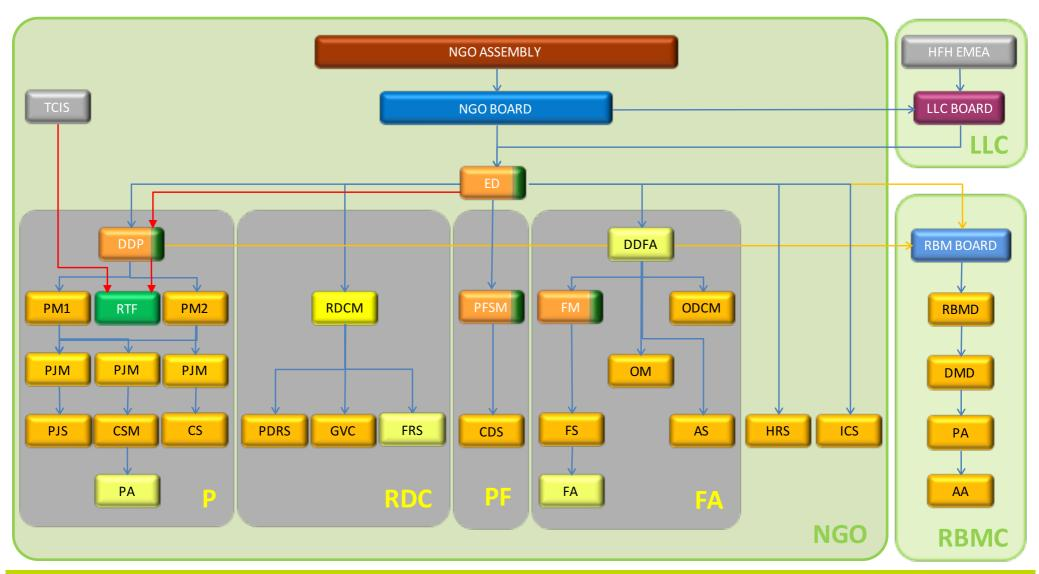
ORGANIZATIONAL CHART (by FY18)



9



ORGANIZATIONAL CHART (as of May 2017)



BUSINESS PLAN 2016-2018 10