



Addressing poverty housing in the second poorest country in Europe Where East Meets West





Republic of Macedonia

- Small, landlocked country with population of 2 million
- Region troubled by interethnic conflicts during the past years
- Weak economy, poorly maintained infrastructure, impoverished people
- Challenged integration into European and international structures

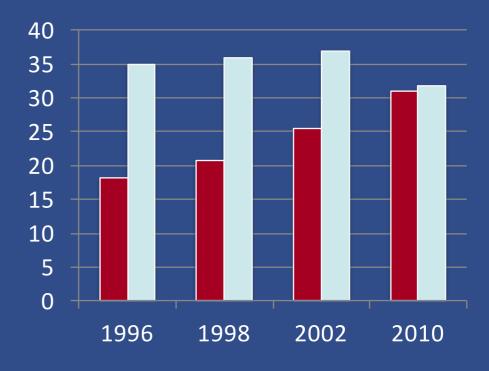






Poverty update

- GDP per capita US\$ 4,664
- Average salary US\$ 450 per month
- 32% unemployed in 2012
- 30.9% lived below the national poverty line in 2010
- 40% consider themselves poor
- 230,000 (11.2% of the total population) emigrated in the period 1998 - 2011



- Population living below the national poverty line
- Uneplyment rate



Housing update

- Macedonia had 557,254 households and 690,762 dwellings in 2002 (last census)
- Dwellings overpass the number of households for 133,508 units
- Still, the dwelling stock among the lowest in Europe: 274 per 1000 inhabitants during the 1990-ies, increased to 345/1000 in 2002
- Average number of members per household decreased in the past 70 years, from 5.79 to 3.85







Housing patterns



- Up to three-quarter of Macedonians today live in apartment blocks built during the period of centrally planned economy
- As much as 78% of the entire housing stock in the country was created during the mass-urbanization period (1946 - 1989)





Housing need

- Substandard housing conditions, including poor quality and unsafe constructions, are still widespread
- About 110,000 homes (16% of the existing housing stock) need immediate reconstruction
- There is a number of overcrowded homes among certain communities, with below the average of dwelling area per family member







HFH Macedonia











- Non governmental, not-for-profit association established in 2005
- Focus on sustainable housing microfinance models developed as partnerships with entities sharing similar mission and vision





Program portfolio





Program portfolio 2



Improv. Energy Efficien.

Since April 2011



Indicat. for Social Inclus.

Since Jan. 2012



Legaliz. of Informal Homes

Since Jan. 2012



Housing for people with disabil.

Since Sep. 2012 Construction

Financing

Advocacy

Capacity dev.

Volunteer eng.

Community dev.





Program principles

• Commitment to sustainable programmes that enable partners to recycle its resources

PROVIDERS'
SUSTAINABILITY

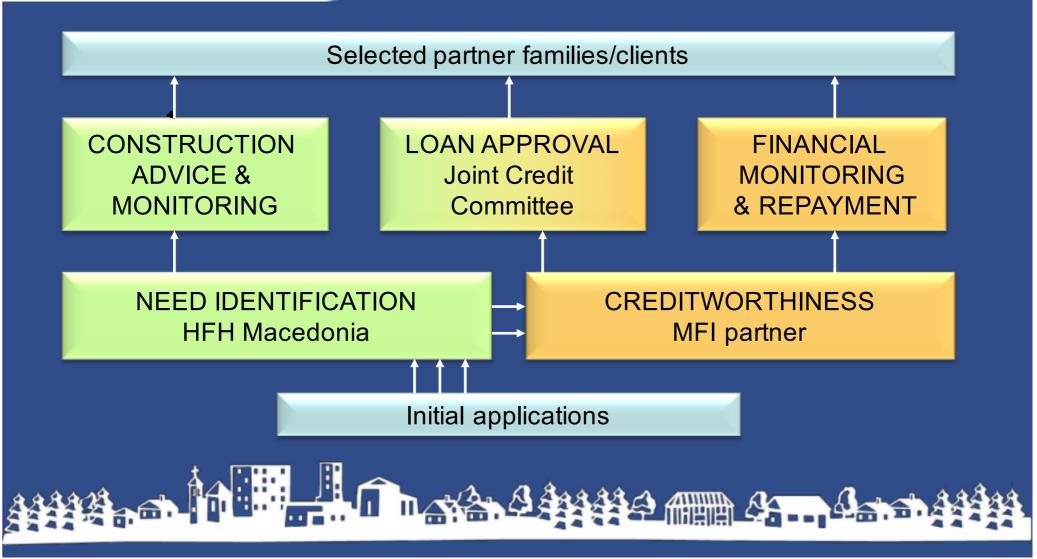
• Viewing families as responsible and accountable clients, fully capable of repaying their loans

CLIENTS'
ACCOUNTABILITY





HFH-MFI partnerships





New Builds

- Traditional Habitat program that brings visibility and recognition
- Project in Veles:

 102 homes in 11
 buildings, total of
 5674 m2 in three
 years





Water supply

- Households' connection to existing public water supply and sanitation networks
- In partnership with public utility companies and local governments
- Cheapest intervention per family served, affordable loan





Energy efficiency

- Energy efficient interventions for low income families
- Savings in energy costs to justify the cost of the intervention
- Multiple modelling phases, including USAID pilot project







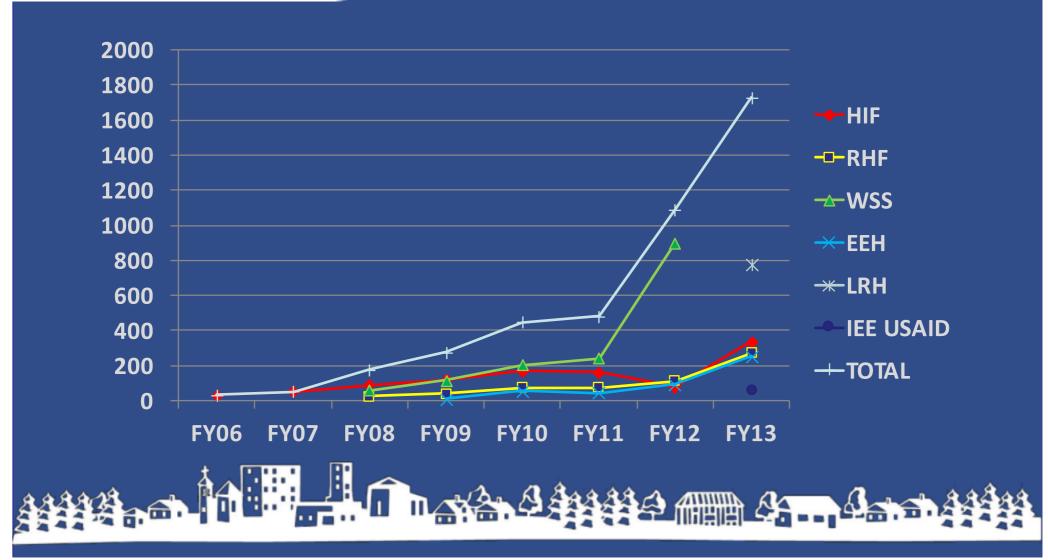
Programs performance

	Families served/housing improvements completed									Average
	FY06	FY07	FY08	FY09	FY10	FY11	FY12	FY13	TOTAL	cost/interv. (€)
HIF	32	54	92	122	169	164	78	338	1049	3590
RHF			24	40	76	76	112	272	600	1570
HB/NBV			2	1				23	26	28120
WSS			61	115	204	243	900		1523	63
EEH				12	55	45	94	253	459	1450
SP							12		12	2917
LRH								779	779	140
IEE USAID								64	64	3710
ALL	32	54	179	290	504	528	1196	1729	4512	
	As of June 30, 2013									





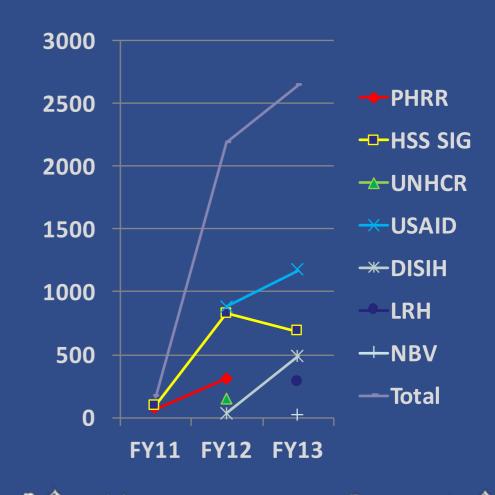
Programs performance





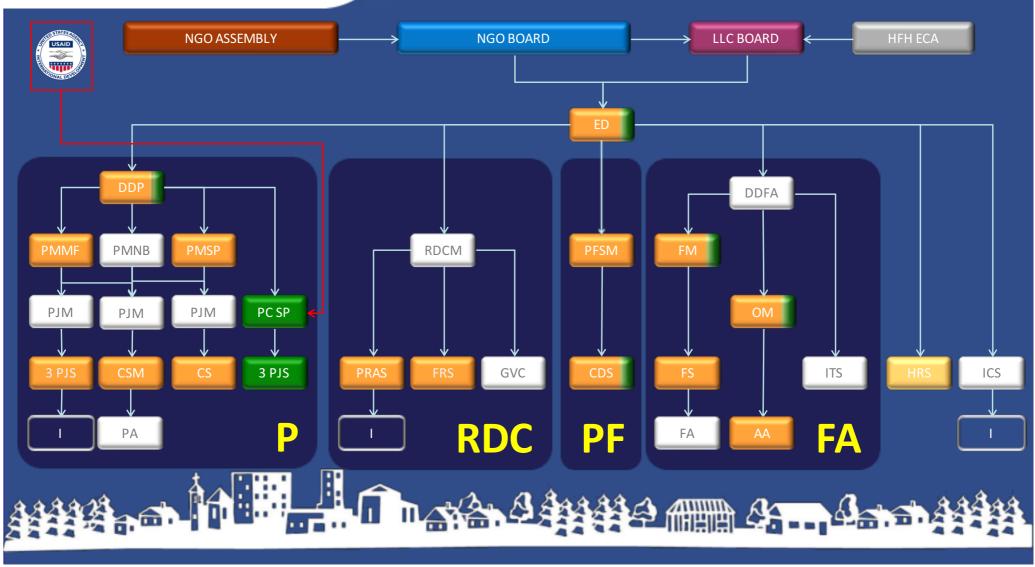
Program performance HSS

Individuals and families served with HSS									
		FY11	FY12	FY13					
PHRR		66	305						
	CTA	52	89	404					
HSS	EE	43	128	120					
SIG	WSS		54						
	LRH		555	162					
UNHCR			143						
IEE USAII	D		882	1170					
DISIH			29	489					
LRH				282					
NBV				16					
P	NLL	161	2185	2643					





Organization chart





Recognition

- HFH Area Vice President Award for Partnership Development
- Edit Kaslik Award for Housing Finance and Microfinance
- Eszter Award for Communications and Advocacy
- Millard Fuller Award for Families Served & Homes Built
- Solomon Award for Resource Development
- HFH IBoD Award for Board Development
- Linda Fuller Award for best small GV program
- Millard Fuller Award for Housing Support Services
- GDN Most Innovative Development Projects Worldwide







Grateful for your support

HFH Macedonia and its partner families