



Addressing poverty housing in the second poorest country in Europe

Where East Meets West





Republic of Macedonia

- Small , landlocked country of 2 mil. population
- Region troubled by interethnic conflicts during the past years
- Weak economy, poorly maintained infrastructure, impoverished people



HFH Macedonia presentation



Poverty update

- GDP per capita US\$
 4,664; average salary
 US\$ 450 per month
- 32% unemployed,
 31% live below the national poverty line
- 40% consider themselves as poor





Poverty housing

- 110,000 homes (16% of the existing housing stock) need immediate reconstruction, due to unsafe construction, poor maintenance and lack of sanitation
- 1990 to date: new constructions per 1000 inhabitants dropped from 5 to 1.6 units



HFH Macedonia presentation



HFH Macedonia

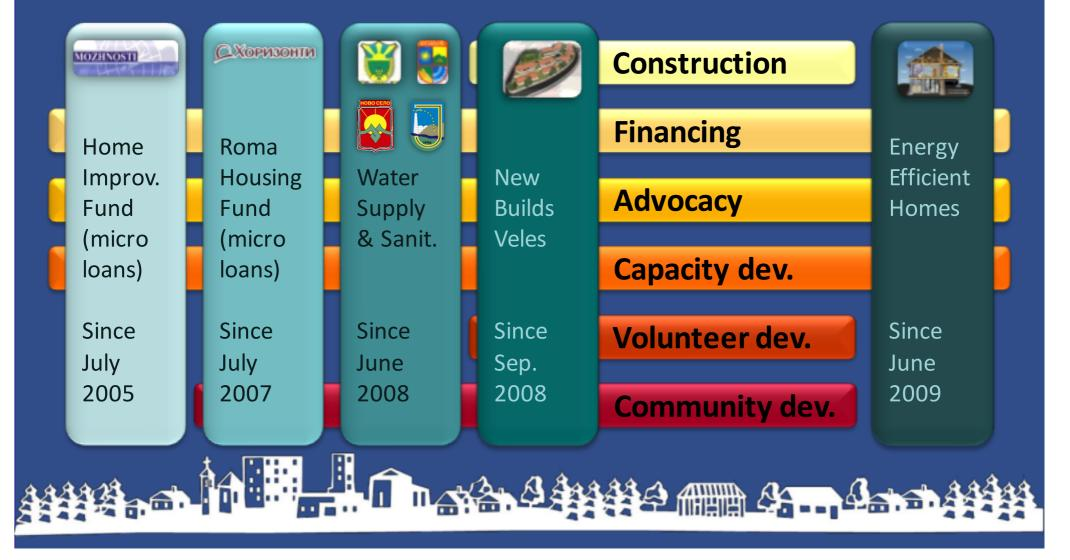


- Non governmental, not-for-profit association established in 2005
- Focus on sustainable housing microfinance models developed as partnerships with entities sharing similar mission and vision

HFH Macedonia presentation

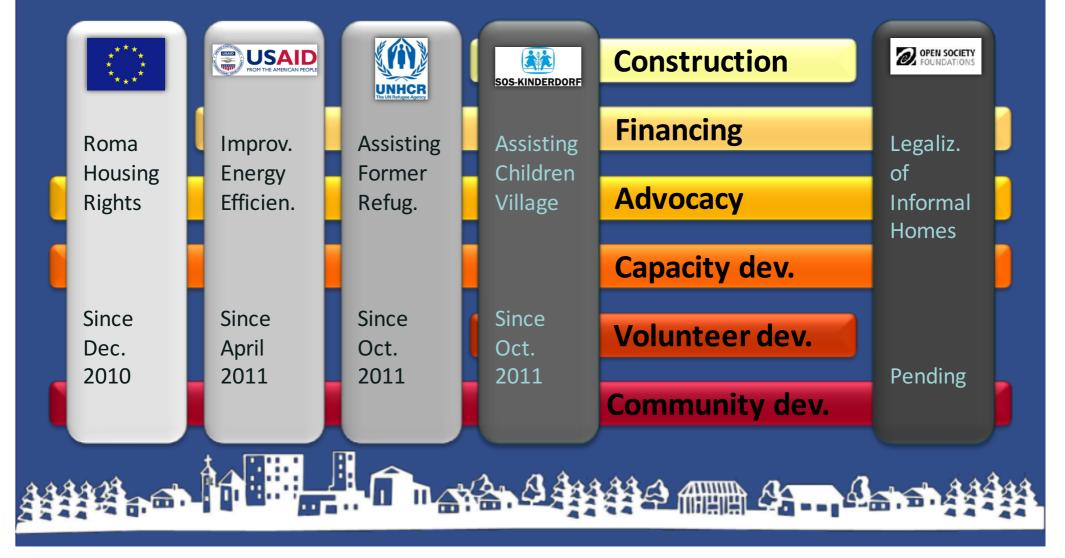


Program structure





Program structure 2





Program principles

• Commitment to sustainable programmes that enable partners to recycle its resources

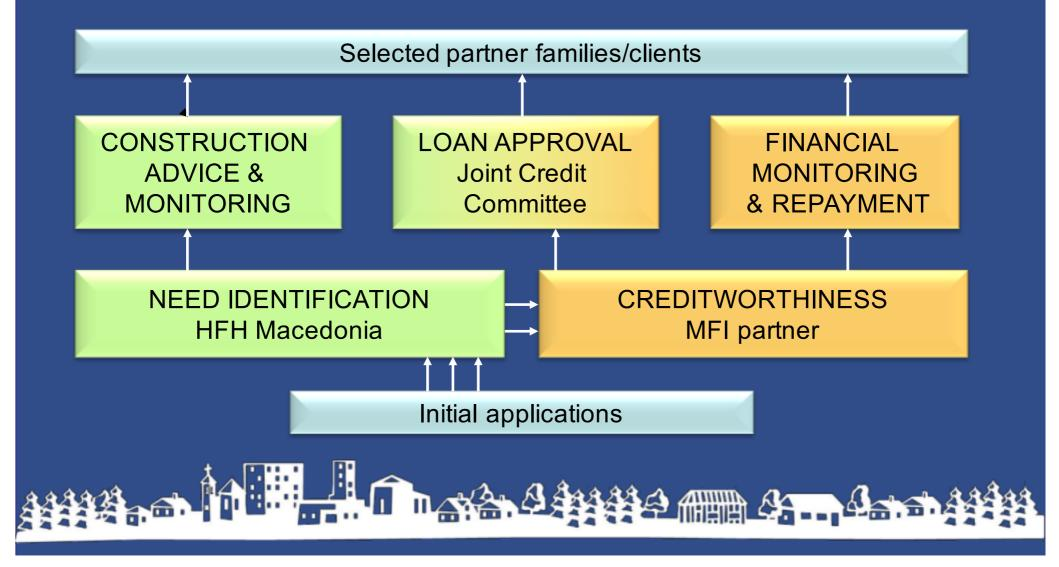
• Viewing families as responsible and accountable clients, fully capable of repaying their loans



84 8 A A



HFH-MFI process flow



HFH Macedonia presentation



New Builds

• Traditional Habitat program that brings visibility and recognition

• Project in Veles: 102 homes in 11 buildings, total of 5674 m2 in three years





Water supply

• Households' connection to existing public water supply and sanitation networks

• In partnership with public utility companies and local governments

• Cheapest intervention per family served, affordable loan





Energy efficiency

• Energy efficient interventions for low income families

 Savings in energy costs to justify the cost of the intervention

• Multiple modelling phases, including USAID pilot project





Programs performance

	Families served/housing improvements completed							
	FY06	FY07	FY08	FY09	FY10	FY 11	TOTAL	Average cost/ intervention
HIF	32	54	92	122	170	163	633	4,759
RHF			24	40	75	41	180	2,554
HB/NB			2	1			3	11,786
WSS			61	115	203	240	619	378
EEH				12	71	60	143	1,643
All	32	54	179	290	519	504	1578	
	As of June 30, 2011							
				(A. 8) §	11 A A A E		8	

HFH Macedonia presentation



Recognition

- Area Vice President Award for Partnership Development
- Edit Kaslik Award for Housing Finance and Microfinance
- Eszter Award for Communications and Advocacy
- Millard Fuller Award for Families Served & Homes Built: Highest % increase in families served (233%)
- Solomon Award for Resource Development: Highest US designated income % increase (436%)
- HFH IBoD Award for Board Development
- World Bank Award GDN's Most Innovative Development Projects Worldwide



Se dei e



Shared Funds



Shared Vision

Developing partnerships in housing microfinance services

